

MS-500^{Q&As}

Microsoft 365 Security Administration

Pass Microsoft MS-500 Exam with 100% Guarantee

Free Download Real Questions & Answers PDF and VCE file from:

https://www.pass4itsure.com/ms-500.html

100% Passing Guarantee 100% Money Back Assurance

Following Questions and Answers are all new published by Microsoft
Official Exam Center

- Instant Download After Purchase
- 100% Money Back Guarantee
- 365 Days Free Update
- 800,000+ Satisfied Customers



https://www.pass4itsure.com/ms-500.html 2024 Latest pass4itsure MS-500 PDF and VCE dumps Download

QUESTION 1

You have a Microsoft 165 E5 subscription.

You need to enable support for sensitivity labels in Microsoft SharePoint Online.

What should you use?

- A. the SharePoint admin center
- B. the Microsoft 365 admin center
- C. the Microsoft 365 compliance center
- D. the Azure Active Directory admin

Correct Answer: C

Use the Microsoft Purview compliance portal to enable support for sensitivity labels

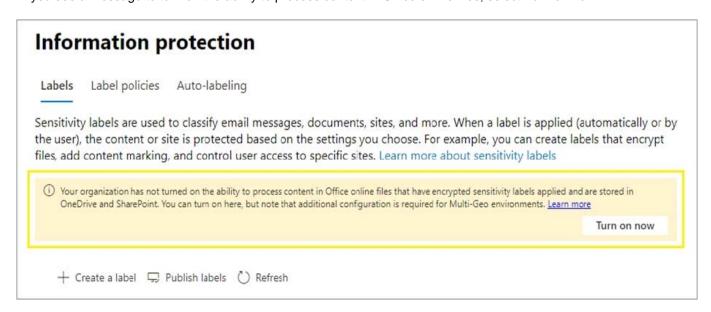
This option is the easiest way to enable sensitivity labels for SharePoint and OneDrive, but you must sign in as a global administrator for your tenant.

1.

Sign in to the Microsoft Purview compliance portal as a global administrator, and navigate to Solutions > Information protection > Labels

2.

If you see a message to turn on the ability to process content in Office online files, select Turn on now:



Reference: https://docs.microsoft.com/en-us/microsoft-365/compliance/sensitivity-labels-sharepoint-onedrive-files

VCE & PDF Pass4itSure.com

https://www.pass4itsure.com/ms-500.html

2024 Latest pass4itsure MS-500 PDF and VCE dumps Download

QUESTION 2

You have a Microsoft 365 E5 subscription and an Sentinel workspace named Sentinel1. You need to launch the Guided investigation Process Alerts notebooks = in Sentinel. What should you create first?

- A. a Log Analytic workspace
- B. a Kusto query
- C. an Azure Machine learning workspace
- D. an Azure logic app

Correct Answer: C

QUESTION 3

Your company has a Microsoft 365 E5 subscription that uses Microsoft Defender for identity.

You plan to create a detection exclusion in Microsoft Defender for Identity.

What should you use to create the detection exclusion?

- A. Microsoft Defender for Identity portal
- B. Microsoft 365 Compliance center
- C. Microsoft Defender for Cloud Apps portal
- D. Microsoft 365 Defender portal

Correct Answer: D

https://learn.microsoft.com/en-us/defender-for-identity/exclusions

QUESTION 4

HOTSPOT

You have a Microsoft 365 E5 subscription that contains the users shown in the following table.

Name	Microsoft 365 role
User1	Global Administrator
User2	Security Administrator
User3	Security Operator
User4	Security Reader
User5	Application Administrator

You plan to enable Microsoft Defender for Endpoint role-based access control (RBAC).

https://www.pass4itsure.com/ms-500.html

2024 Latest pass4itsure MS-500 PDF and VCE dumps Download

You need to identify which users can enable RBAC in Microsoft Defender for Endpoint, and which users will lose access to Microsoft 365 Defender portal after RBAC in enabled.

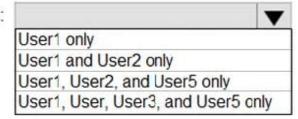
Which users should you identify? To answer, select the appropriate options in the answer area.

NOTE: Each correct selection is worth one point.

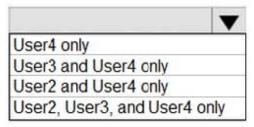
Hot Area:

Answer Area

Can enable Microsoft Defender for Endpoint RBAC:



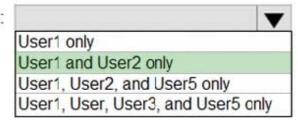
Will lose access to Microsoft 365 Defender portal:



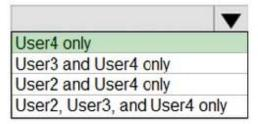
Correct Answer:

Answer Area

Can enable Microsoft Defender for Endpoint RBAC:



Will lose access to Microsoft 365 Defender portal:



https://www.pass4itsure.com/ms-500.html 2024 Latest pass4itsure MS-500 PDF and VCE dumps Download

QUESTION 5

SIMULATION

Your company plans to merge with another company.

A user named Debra Berger is an executive at your company.

You need to provide Debra Berger with all the email content of a user named Alex Wilber that contains the word merger.

To complete this task, sign in to the Microsoft 365 portal.

Correct Answer: See explanation below.

You need to run a content search then export the results of the search.

1.

Go to the Microsoft 365 Compliance admin center.

2.

Navigate to Content Search under the Solutions section in the left navigation pane.

3.

Click on + New Search to create a new search.

4.

In the Keywords box, type in 'merger'.

5.

In the Locations section, select Specific locations then click the Modify link.

6.

Click on the Choose users, groups or teams link.

7.

Type Alex Wilber in the search field the select his account from the search results.

8.

Click the Choose button to add the user then click Done.

9.

Click Save to close the locations pane.

10. Click Save and run to run the search.

11. The next step is to export the results. Select the search then under Export results to a computer, click Start export.



https://www.pass4itsure.com/ms-500.html

2024 Latest pass4itsure MS-500 PDF and VCE dumps Download

12.On the Export the search results page, under Output options, select All items.

13. Under Export Exchange content as, select One PST file for each mailbox.

14. Click on Start export. When the export has finished, there will be an option to download the exported PST file.

Reference: https://docs.microsoft.com/en-us/microsoft-365/compliance/content-search?view=o365-worldwide https://docs.microsoft.com/en-us/microsoft-365/compliance/export-search-results?view=o365-worldwide

MS-500 PDF Dumps

MS-500 Study Guide

MS-500 Braindumps