

DES-1221^{Q&As}

Specialist - Implementation Engineer, PowerStore Solutions

Pass EMC DES-1221 Exam with 100% Guarantee

Free Download Real Questions & Answers **PDF** and **VCE** file from:

https://www.pass4itsure.com/des-1221.html

100% Passing Guarantee 100% Money Back Assurance

Following Questions and Answers are all new published by EMC Official Exam Center

Instant Download After Purchase

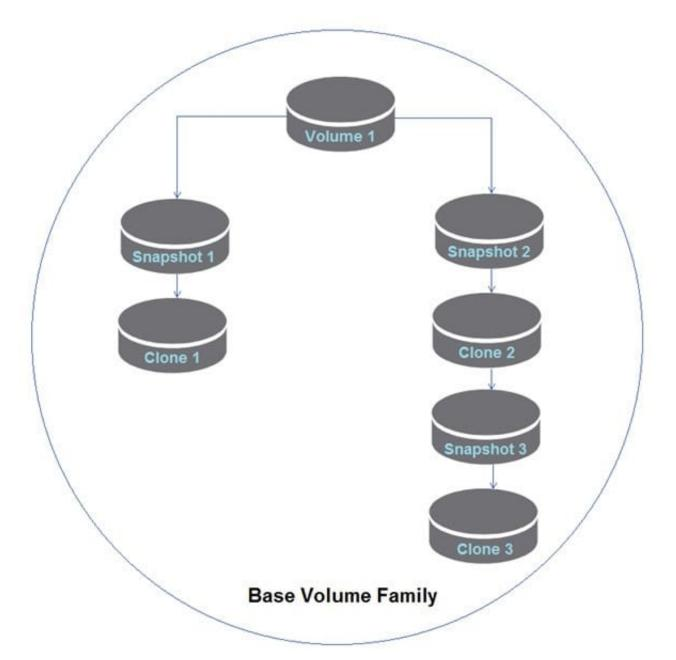
- 100% Money Back Guarantee
- 😳 365 Days Free Update
- 800,000+ Satisfied Customers





QUESTION 1

Refer to the Exhibit.



What happens to the parent resource of thin clone 3 if thin clone 2 is deleted?

- A. Snapshot 3 becomes the parent
- B. Thin clone 3 becomes parent
- C. Thin clone 1 becomes parent
- D. Thin clone 3 has an empty parent



Correct Answer: D

Reference: https://www.delltechnologies.com/en-us/documentation/unity-family/unity-p-config-luns/03-configuring-block-thin-clones.htm

QUESTION 2

What is the recommended Windows multi-pathing policy for block volumes on a PowerStore array?

- A. Least QueueDepth
- B. Round-Robin
- C. FailOver
- D. Least Weighted Paths

Correct Answer: B

Reference: https://www.delltechnologies.com/en-us/collaterals/unauth/technical-guides-support-information/products/storage-2/docu5134.pdf

QUESTION 3

An administrator has performed the Cutover operation for an import session from a VNX2 source storage system.

- What is a result of the operation?
- A. Host is removed from the VNX2 Storage Group
- B. Imported LUN is removed from the VNX2 Storage Group
- C. Storage Group containing the imported LUN is deleted
- D. Imported LUN is deleted from the VNX2
- Correct Answer: B

Reference: https://laptrinhx.com/what-is-dell-emc-powerstore-part-7-importing-external-storage-146661351/

QUESTION 4

While configuring a Dell switch with PowerStore, what are the recommended license outputs from a show license status command?

- A. Type: Term-Based, Status: Active
- B. Status: Perpetual, Type: Open
- C. Type: Perpetual, Status: Active



D. Status: Term-Based, Type: Unlimited

Correct Answer: C

Reference: https://www.dell.com/support/manuals/en-pk/powerstore/pwrstr-ntwk-cfg/validate-the-top-of-rack-tor-switch-versions-and-licensing?guid=guid-40c30b91-7fb2-4a26-bac7-4ae67c07bdfbandlang=en-us

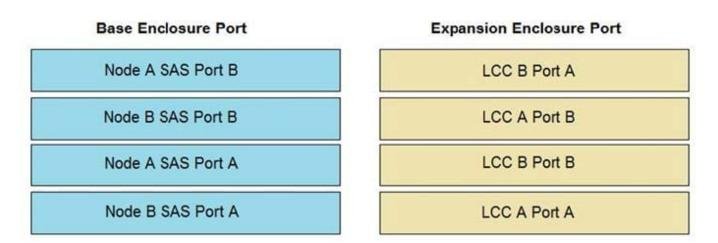
QUESTION 5

DRAG DROP

Match the correct Base Enclosure port in column A to the Expansion Enclosure port in column B to show the correct cabling for adding a single expansion enclosure to a base enclosure.

Select and Place:


Answer Area



Correct Answer:

Answer Area

Base Enclosure Port



Expansion Enclosure Port

Node B SAS Port B	
-------------------	--

Node B SAS Port A

Node A SAS Port A

Node A SAS Port B



Reference: https://www.dell.com/support/manuals/en-pk/powerstore/pwrstr-isg/cable-the-base-enclosure-to-the-expansion-enclosure?guid=guid=d68d049f-2b77-489f-b1ab-553f4f3de8aaandlang=en-us

DES-1221 PDF Dumps

DES-1221 Study Guide

DES-1221 Braindumps