C1000-056^{Q&As}

IBM App Connect Enterprise V11 Solution Development

Pass IBM C1000-056 Exam with 100% Guarantee

Free Download Real Questions & Answers PDF and VCE file from:

https://www.pass4itsure.com/c1000-056.html

100% Passing Guarantee 100% Money Back Assurance

Following Questions and Answers are all new published by IBM Official Exam Center

- Instant Download After Purchase
- 100% Money Back Guarantee
- 365 Days Free Update
- 800,000+ Satisfied Customers



https://www.pass4itsure.com/c1000-056.html 2024 Latest pass4itsure C1000-056 PDF and VCE dumps Download

QUESTION 1

Where are recorded messages sent by default in the flow exerciser?

- A. They are sent to the Message Flow icon in the Flow Exerciser toolbar
- B. They are sent to the input node where each message was saved
- C. They are sent to the output node where each message was saved
- D. They are sent to the Recorded Messages item located in the navigator

Correct Answer: A

QUESTION 2

Which editor are the global cache values defined and retrieved from?

- A. Graphical Data Mapping
- B. Message Flow Mapping
- C. Integration Data Mapping
- D. Message Data Mapping

Correct Answer: A

https://www.ibm.com/support/knowledgecenter/SSMKHH_10.0.0/com.ibm.etools.mft.doc/br26106 _.htm

QUESTION 3

DRAG DROP

What is the correct order of steps to create an Integration Service from scratch?

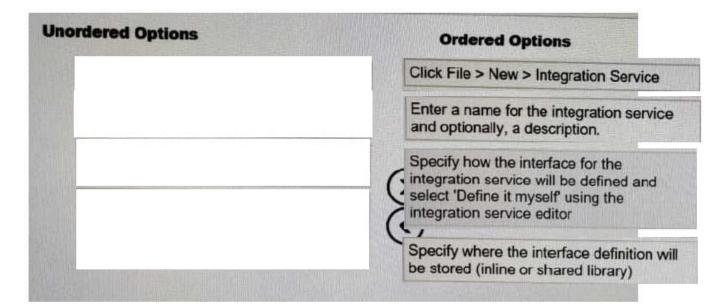
Select and Place:

https://www.pass4itsure.com/c1000-056.html

2024 Latest pass4itsure C1000-056 PDF and VCE dumps Download

Unordered Options Click File > New > Integration Service Enter a name for the integration service and optionally, a description. Specify where the interface definition will be stored (inline or shared library) Specify how the interface for the integration service will be defined and select 'Define it myself' using the integration service editor Ordered Options Ordered Options

Correct Answer:



To create an integration service by defining a new interface, complete the following steps: Procedure

- Open the New Integration Service wizard by using one of the following methods:
- · Click File > New > Integration Service.
- In the Application Development view, click New > Start by creating an integration service.
- Right-click the white space of the Application Development view then click New > Integration Service.
- Enter a name for the integration service, and optionally a description
- To specify how you want to define the interface for your integration service, select Define it myself
 using the integration service editor.
- . Specify where you want to store your interface definition.
- If the definition will be used by this integration service only, store the definition in the integration service project.
- If the definition might be used by multiple integration services, store the definition in a shared library.

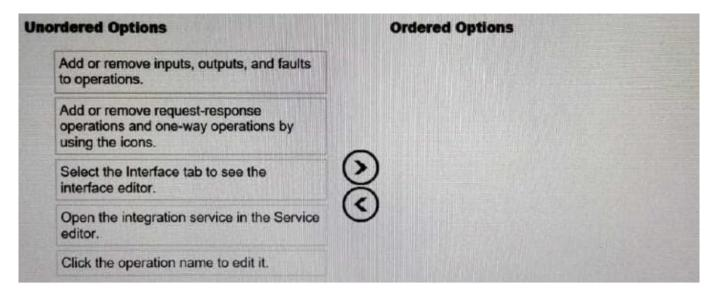
https://www.pass4itsure.com/c1000-056.html 2024 Latest pass4itsure C1000-056 PDF and VCE dumps Download

QUESTION 4

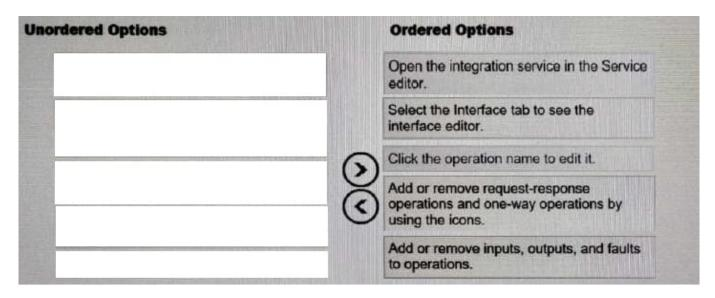
DRAG DROP

What are the correct sequence of steps to define the operations in a service interface?

Select and Place:



Correct Answer:



- Open your integration service in the Service editor by double-clicking the Service Description in the Application Development view, or by right-clicking and selecting Open.
- . Select the Interface tab to see the interface editor.
- By default, a request-response operation is created when the integration service is created. Click the
 operation name to edit it.
- Add or remove request-response operations and one-way operations by using the icons.
- Add or rem ove inputs, outputs, and faults to operations by using the icons. In the Properties tab, click
 the name and type of an input, output, or fault to edit it. You can create a new complex type for an
 input, output, or fault by clicking the type and selecting New....



https://www.pass4itsure.com/c1000-056.html 2024 Latest pass4itsure C1000-056 PDF and VCE dumps Download

QUESTION 5

Which standard is used to define web service security mechanisms?

- A. MSDN
- B. Open Grid
- C. innoQ
- D. OASIS

Correct Answer: D

<u>Latest C1000-056 Dumps</u> <u>C1000-056 PDF Dumps</u> <u>C1000-056 VCE Dumps</u>