



### Provisioning SQL Databases

## Pass Microsoft 70-779 Exam with 100% Guarantee

Free Download Real Questions & Answers **PDF** and **VCE** file from:

https://www.pass4itsure.com/70-779.html

100% Passing Guarantee 100% Money Back Assurance

Following Questions and Answers are all new published by Microsoft Official Exam Center

Instant Download After Purchase

100% Money Back Guarantee

- 😳 365 Days Free Update
- 800,000+ Satisfied Customers






#### **QUESTION 1**

You have the following table.

Product	LineTotal
AWC Logo Cap	31.5
AWC Logo Cap	31.8
AWC Logo Cap	40.2500
Bike Wash - Dissolver	35.38
Bike Wash - Dissolver	35.96
Bike Wash - Dissolwa	35.77
Chain	24.28
Chain	24.28
Chain Chain	24.28
Classic Vest, M	215.95
Classic Vest, M	220.99
Classic Vest, M	225.05

You need to create a PivotTable as shown in the following exhibit.



What should you do?

- A. Add Product to the Rows area. Add LineTotal to the Values area twice.
- B. Add LineTotal to the Rows area. Add Product to the Values area twice.
- C. Add Product to the Rows area. Add LineTotal to the Columns area twice.
- D. Add LineTotal to the Rows area. Add Product to the Values area twice.

Correct Answer: C



#### **QUESTION 2**

You have an Excel spreadsheet that contains a PivotChart.

You install Microsoft Power BI Publisher for Excel.

You need to add a tile for the PivotChart to a Power BI dashboard.

What should you do?

- A. From the Power BI tab in Excel, click Pin.
- B. From the File menu in Excel, click Publish.
- C. From powerbi.com, upload the excel workbook.
- D. From powerbi.com, click Get apps.

Correct Answer: B

#### **QUESTION 3**

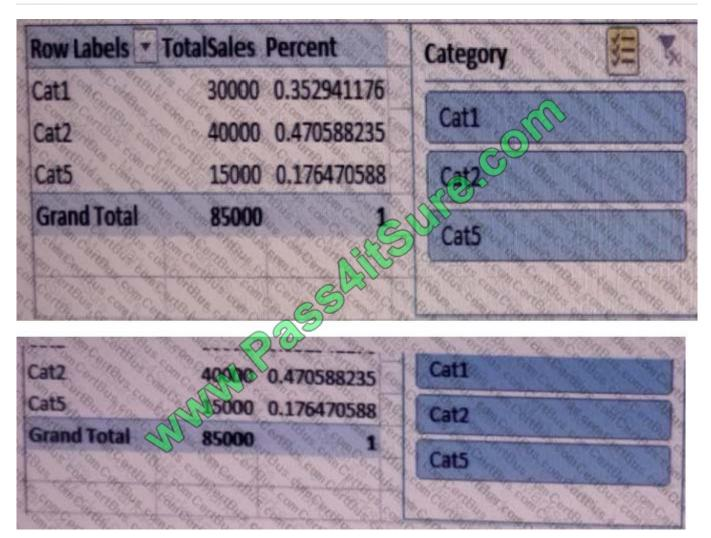
You have a model that contains the following table named Sales.

D Pal 22 To	Date	Category	UnitsSold	UnitPrice	LineTotal
4434 0 900 90	2017-04-15	Catlo Co.	1001000	100	10000
4435	2017-04-16	CatI	A.200	100 0 20 20	2000
4436	2017-04-17	Cat2		200	40000
4437 00 000	2017-04-18	Cats secondo	100	150	15000

You have measure named TotalSales that calculates the sum of Line Total.

You plan to create a PivotChart to display TotalSale for each category and the percent of total sales for each category as shown in the following exhibit.





How should you complete the DAX formula for the Percent measure? To answer, drag the appropriate values to the correct targets. Each value may be used once, more than once, or not at all. You need to drag the split bar between panes or

scroll to view content.

NOTE: Each correct selection is wroth on point.

Select and Place:





#### Correct Answer:



#### **QUESTION 4**

Note: This question is part of a series of questions that use the same scenario. For your convenience, the scenario is repeated in each question. Each question presents a different goal and answer choices, but the text of thescenario is the same in each question in this series.Start of repeated scenario You have six workbook queries that each extracts a table from a Microsoft Azure SQL database. The table are loaded to the data model, but the data is not loaded to any worksheets. The data model is shown in the Data Model exhibit. (Click the Exhibit button.)



VCE & PDF Pass4itSure.com

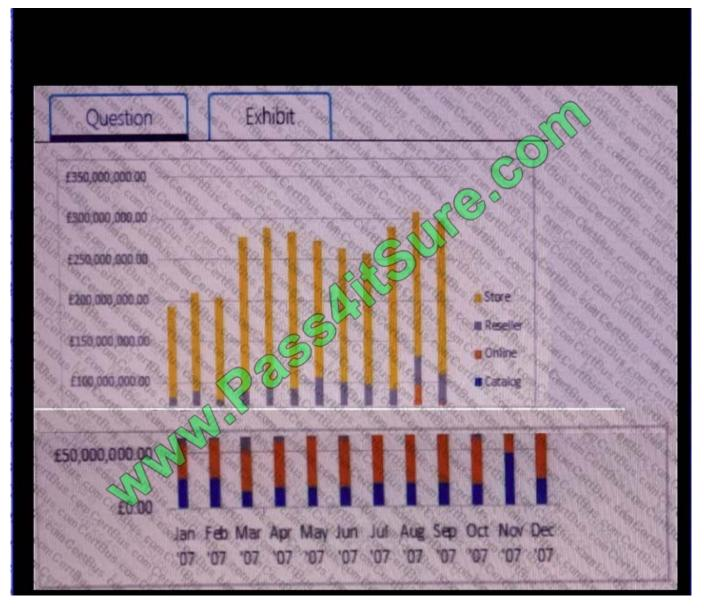


Your company has 100 products subcategories and more than 10,000 products.

End of repeated scenario.


You need to create a chart as shown in the following exhibit.






Which field should you use for each area? To answer, drag the appropriate field to the correct areas. Each field may be used once, more than once, or not at all. You may need to drag the split bar between panes or scroll to view content. NOTE: Each correct selection is worth one point.

Select and Place:





#### Correct Answer:



#### **QUESTION 5**

From a workbook query, you import a table that has the following data.



You need to configure the table to appear as shown in the following table.

City	StateProv	Country
Montreal	QC De	CA
Toronto	ON	CA
Seattle	SVA .	US
Miami	EL SAL SA	US

- A. From the Format menu, click Trim.
- B. From the Format menu, click Clean.
- C. From the Split Column menu, click By Delimiter.
- D. From the Extract menu, click Last Characters.



Correct Answer: C

Latest 70-779 Dumps

70-779 Practice Test

70-779 Braindumps



To Read the Whole Q&As, please purchase the Complete Version from Our website.

# Try our product !

100% Guaranteed Success
100% Money Back Guarantee
365 Days Free Update
Instant Download After Purchase
24x7 Customer Support
Average 99.9% Success Rate
More than 800,000 Satisfied Customers Worldwide
Multi-Platform capabilities - Windows, Mac, Android, iPhone, iPod, iPad, Kindle

We provide exam PDF and VCE of Cisco, Microsoft, IBM, CompTIA, Oracle and other IT Certifications. You can view Vendor list of All Certification Exams offered:

#### https://www.pass4itsure.com/allproducts

### **Need Help**

Please provide as much detail as possible so we can best assist you. To update a previously submitted ticket:



#### **One Year Free Update**



Free update is available within One Year after your purchase. After One Year, you will get 50% discounts for updating. And we are proud to boast a 24/7 efficient Customer Support system via Email.



To ensure that you are spending on quality products, we provide 100% money back guarantee for 30 days

**Money Back Guarantee** 

from the date of purchase



#### Security & Privacy

We respect customer privacy. We use McAfee's security service to provide you with utmost security for your personal information & peace of mind.

Any charges made through this site will appear as Global Simulators Limited. All trademarks are the property of their respective owners. Copyright © pass4itsure, All Rights Reserved.