



Analyzing and Visualizing Data with Microsoft Power BI

# Pass Microsoft 70-778 Exam with 100% Guarantee

Free Download Real Questions & Answers **PDF** and **VCE** file from:

https://www.pass4itsure.com/70-778.html

100% Passing Guarantee 100% Money Back Assurance

Following Questions and Answers are all new published by Microsoft Official Exam Center

Instant Download After Purchase

100% Money Back Guarantee

😳 365 Days Free Update

800,000+ Satisfied Customers





#### **QUESTION 1**

You have a column named phone\_number. The values in the columns are in one of the following formats:

999-999-9999x123

1-999-999-9999x232

+1-999-999-9999x66x666

The values after x in the phone-number column indicate the phone extension.

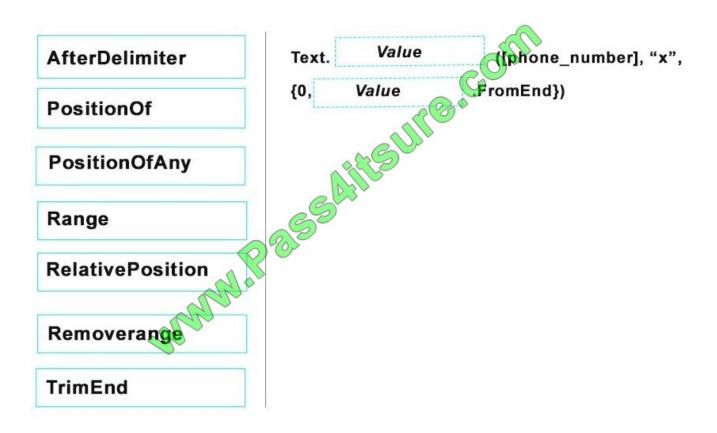
You need to create a custom column in Query Editor that contains only the phone extensions.

How should you complete the query? To answer, drag the appropriate values to the correct targets. Each value may be used once, more than once, or not at all. You may need to drag the split bar between panes or scroll to view content.

NOTE: Each correct selection is worth one point.

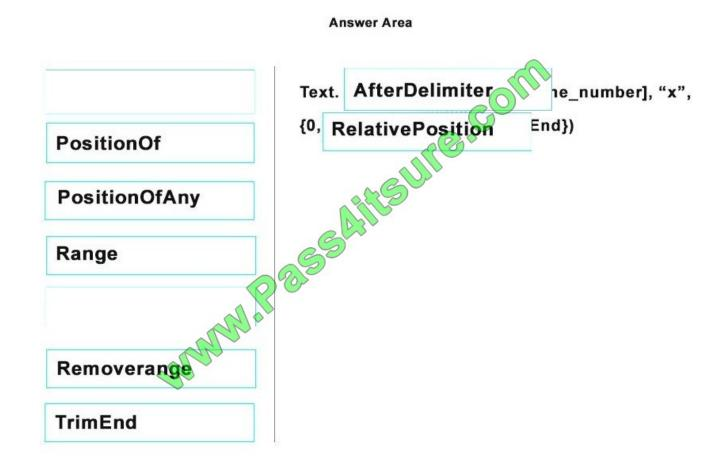
Select and Place:

#### Answer Area



Correct Answer:





#### **QUESTION 2**

Note: This question is a part of a series of questions that present the same scenario. Each question in the series contains a unique solution that might meet the stated goals. Some question sets might have more than one correct solution, while others might not have a correct solution.

After you answer a question in this section, you will NOT be able to return to it. As a result, these questions will not appear in the review screen.

You have a query for a table named Sales. Sales has a column named CustomerID. The Data type of CustomerID is Whole Number.

You refresh the data and find several errors. You discover that new entries in the Sales table contain nonnumeric values.

You need to ensure that nonnumeric values in the CustomerID column are set to 0.

Solution: From Query Editor, select the CustomerID column and click Remove Errors.

Does this meet the goal?

A. Yes



B. No

Correct Answer: B

### **QUESTION 3**

You have a Power BI model that contains a table named Sales. Sales has the following three measures:

1.

A measure named Total Sales Last Year that displays the sales from the previous calendar year. The current value is 32.89 million.

2.

A measure named Total Sales This Year that displays the sales from the current calendar year. The current value is 11.69 million.

3.

A measure named Total Sales Difference that uses a DAX formula of Sales[Last Year]

Correct Answer:



https://docs.microsoft.com/en-us/power-bi/visuals/power-bi-visualization-radial-gauge-charts

#### **QUESTION 4**

From Power BI Desktop, you publish an app that contains one dashboard and one report.

QandA is enabled on the dashboard.

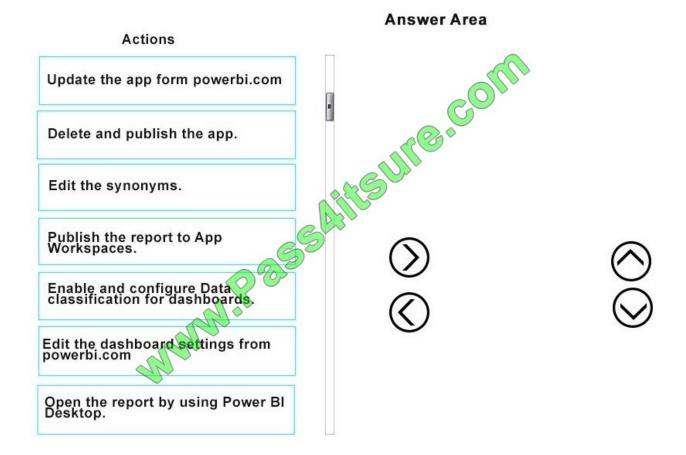
In QandA, a user types the query count of clients and fails to receive any results. The user then types the query count of subscribers and received the expected results.

You need to ensure that the user can use both queries to receive the same results.

Which four actions should you perform in sequence? To answer, move the appropriate actions form the list of actions to the answer area and arrange them in the correct order.

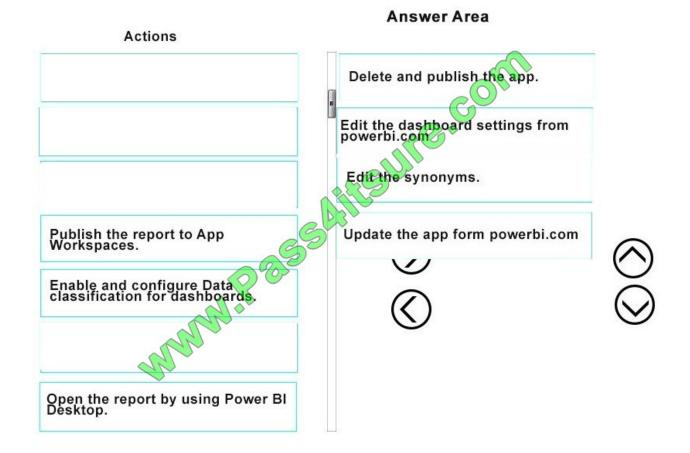
Select and Place:





Correct Answer:





### **QUESTION 5**

You plan to embed multiple visualization in a public website.

Your Power BI infrastructure contains the visualizations configured as shown in the following table.

Visualization name	Characteristic
Visual1	Uses row-level security (RLS)
Visual2	Uses a dataset that is stored in Microsoft OneDrive for Business
Visual3	Contained in a report that was shared to your user account
Visual4	Is a custom visual
Visual5	Uses a dataset from an on-premises Microsoft SQL Server Analysis Services (SSAS) database



Which two visualizations can you embed into the website? Each correct answer presents a complete the solution. NOTE: Each correct selection is worth one point.

- A. Visual1
- B. Visual2
- C. Visual3
- D. Visual4
- E. Visual5

Correct Answer: BD

References: https://docs.microsoft.com/en-us/power-bi/service-publish-to-web

70-778 PDF Dumps

70-778 VCE Dumps

70-778 Study Guide



To Read the Whole Q&As, please purchase the Complete Version from Our website.

# Try our product !

100% Guaranteed Success
100% Money Back Guarantee
365 Days Free Update
Instant Download After Purchase
24x7 Customer Support
Average 99.9% Success Rate
More than 800,000 Satisfied Customers Worldwide
Multi-Platform capabilities - Windows, Mac, Android, iPhone, iPod, iPad, Kindle

We provide exam PDF and VCE of Cisco, Microsoft, IBM, CompTIA, Oracle and other IT Certifications. You can view Vendor list of All Certification Exams offered:

#### https://www.pass4itsure.com/allproducts

## **Need Help**

Please provide as much detail as possible so we can best assist you. To update a previously submitted ticket:



#### **One Year Free Update**



Free update is available within One Year after your purchase. After One Year, you will get 50% discounts for updating. And we are proud to boast a 24/7 efficient Customer Support system via Email.



Money Back Guarantee

To ensure that you are spending on quality products, we provide 100% money back guarantee for 30 days from the date of purchase.



#### Security & Privacy

We respect customer privacy. We use McAfee's security service to provide you with utmost security for your personal information & peace of mind.

Any charges made through this site will appear as Global Simulators Limited. All trademarks are the property of their respective owners. Copyright © pass4itsure, All Rights Reserved.