599-01^{Q&As}

Riverbed Certified Solutions Professional - Storage Delivery Exam

Pass Riverbed 599-01 Exam with 100% Guarantee

Free Download Real Questions & Answers PDF and VCE file from:

https://www.pass4itsure.com/599-01.html

100% Passing Guarantee 100% Money Back Assurance

Following Questions and Answers are all new published by Riverbed Official Exam Center

- Instant Download After Purchase
- 100% Money Back Guarantee
- 365 Days Free Update
- 800,000+ Satisfied Customers




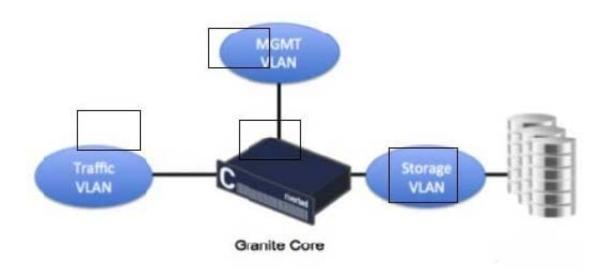


QUESTION 1

Associate each interface on the correct place on the diagram below based on their function on the Granite Core appliance:

Select and Place:



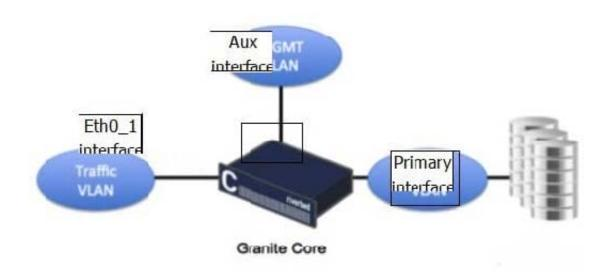


Correct Answer:

https://www.pass4itsure.com/599-01.html

2024 Latest pass4itsure 599-01 PDF and VCE dumps Download





QUESTION 2

How long can the battery backup unit run before needing to be put into a relearn cycle?

- A. 21 days
- B. 28 days
- C. 30 days
- D. 45 days
- E. 60 days

Correct Answer: B

QUESTION 3

Which transmission protocols do Whitewater appliances support? (Select 2)

- A. iSCSI
- B. NDMP



https://www.pass4itsure.com/599-01.html

2024 Latest pass4itsure 599-01 PDF and VCE dumps Download

C. NFS

D. OST

E. SMB/CIFS

Correct Answer: CE

QUESTION 4

Which are some best practices for Granite appliance implementations? (Select 4)

- A. Deploy Granite Core appliance on GigE network when possible.
- B. Configure jumbo frames in your network infrastructure.
- C. Segregate storage traffic from management traffic.
- D. Recommend mutual CHAP authentication when possible.
- E. Must use separate IP addresses for primary, aux. and eth0_x ports.

Correct Answer: ABCD

QUESTION 5

In a solution where Granite appliance is providing projected LUNs to the branch office the Granite Edge is considered what?

- A. ESXi server and LUN
- B. MPIO initiator
- C. iSCSI target
- D. iSCSI initiator

Correct Answer: C

599-01 Practice Test

599-01 Exam Questions

599-01 Braindumps